

Survey Response Counts

Section: Purpose and Direction

| Overtion Unatitudion | | | Strongly Agree | Agree | Neutral | Disagree | Strongly | Not Applicable | Total |
|--|-----------------------------|---------------|----------------|--------|---------|----------|----------|----------------|-------|
| Question / Institution | | | % | % | % | % | Disagree | - % | % |
| | | | | _ | _ | | % | | |
| 1. Our school's purpose | Spruce Creek High | Average Score | 41.45% | 46.05% | 6.91% | 1.97% | 2.3% | 1.32% | 100% |
| statement is clearly focused on student success. | School | 4.18 | 41.45% | 46.05% | 6.91% | 1.97% | 2.3% | 1.32% | 100% |
| | Total | | 41.45% | 46.05% | 6.91% | 1.97% | 2.3% | 1.32% | 100% |
| 2. Our school's purpose | Spruce Creek High School | Average Score | 25.99% | 39.47% | 23.36% | 4.61% | 3.95% | 2.63% | 100% |
| statement is formally reviewed and revised | | 3.71 | 25.99% | 39.47% | 23.36% | 4.61% | 3.95% | 2.63% | 100% |
| with involvement from parents. | Total | | 25.99% | 39.47% | 23.36% | 4.61% | 3.95% | 2.63% | 100% |
| 3. Our school has | Spruce Creek High | Average Score | 29.93% | 47.37% | 13.49% | 4.93% | 2.96% | 1.32% | 100% |
| and all the board or and a second or | School | 3.92 | 29.93% | 47.37% | 13.49% | 4.93% | 2.96% | 1.32% | 100% |
| student learning. | Total | | 29.93% | 47.37% | 13.49% | 4.93% | 2.96% | 1.32% | 100% |
| Total | | | 32.46% | 44.3% | 14.58% | 3.84% | 3.07% | 1.75% | 100% |

Section: Governance and Leadership

| | | | Strongly Agree | Agree | Neutral | Disagree | | Not Applicable | Total |
|--|--------------------------|---------------|----------------|--------|---------|----------|---------------|----------------|-------|
| Question / Institution | zuestion / institution | | | % | % | % | Disagree % | % | % |
| 4. Our school's | | Average Score | 25.51% | 44.56% | 19.05% | 6.12% | 2.04% | 2.72% | 100% |
| | Spruce Creek High School | | | | | | | | |
| responsibly and | 301001 | 3.77 | 25.51% | 44.56% | 19.05% | 6.12% | 2.04% | 2.72% | 100% |
| functions effectively. | To | otal | 25.51% | 44.56% | 19.05% | 6.12% | 2.04% | 2.72% | 100% |
| 5. Our school's | Spruce Creek High | Average Score | 19.73% | 42.52% | 29.93% | 4.08% | 1.02% | 2.72% | 100% |
| governing body does not interfere with the | School | 3.68 | 19.73% | 42.52% | 29.93% | 4.08% | 1.02% | 2.72% | 100% |
| operation or leadership of our school. | Total | | 19.73% | 42.52% | 29.93% | 4.08% | 1.02% | 2.72% | 100% |



| | | | Strongly Agree | Agree | Neutral | Disagree | Strongly | Not Applicable | Total |
|---|-----------------------------|---------------|----------------|--------|---------|----------|----------|----------------|-------|
| Question / Institution | | | % | % | % | % | Disagree | % | % |
| | | | | | | | % | | |
| 6. Our school has high | Spruce Creek High | Average Score | 39.8% | 44.22% | 7.14% | 6.8% | 1.7% | 0.34% | 100% |
| expectations for | School | 4.13 | 39.8% | 44.22% | 7.14% | 6.8% | 1.7% | 0.34% | 100% |
| students in all classes. | Total | | 39.8% | 44.22% | 7.14% | 6.8% | 1.7% | 0.34% | 100% |
| 7. Our school shares | Spruce Creek High | Average Score | 28.57% | 39.46% | 22.11% | 5.44% | 2.72% | 1.7% | 100% |
| responsibility for student learning with its | School | 3.81 | 28.57% | 39.46% | 22.11% | 5.44% | 2.72% | 1.7% | 100% |
| stakeholders. | Total | | 28.57% | 39.46% | 22.11% | 5.44% | 2.72% | 1.7% | 100% |
| 8. Our school | Spruce Creek High School | Average Score | 33.67% | 42.86% | 13.27% | 7.48% | 2.72% | 0% | 100% |
| communicates effectively about the | | 3.97 | 33.67% | 42.86% | 13.27% | 7.48% | 2.72% | 0% | 100% |
| school's goals and activities. | 1 | otal | 33.67% | 42.86% | 13.27% | 7.48% | 2.72% | 0% | 100% |
| 9. Our school provides | Spruce Creek High | Average Score | 30.61% | 46.94% | 16.33% | 2.38% | 3.06% | 0.68% | 100% |
| | School | 3.98 | 30.61% | 46.94% | 16.33% | 2.38% | 3.06% | 0.68% | 100% |
| involved in the school. | Total | | 30.61% | 46.94% | 16.33% | 2.38% | 3.06% | 0.68% | 100% |
| | Total | | | 43.42% | 17.97% | 5.39% | 2.21% | 1.36% | 100% |

Section: Teaching and Assessing for Learning

| | | | Strongly Agree | Agree | Neutral | Disagree | Strongly | Not Applicable | Total |
|---|-------------------|---------------|----------------|--------|---------|----------|----------|----------------|-------|
| Question / Institution | | | % | % | % | % | Disagree | % | % |
| | | | | | | | % | | |
| 10. All of my child's teachers provide an equitable curriculum that meets his/her learning needs. | Spruce Creek High | Average Score | 21.07% | 46.43% | 12.5% | 16.07% | 3.93% | 0% | 100% |
| | School | 3.65 | 21.07% | 46.43% | 12.5% | 16.07% | 3.93% | 0% | 100% |
| | Total | | 21.07% | 46.43% | 12.5% | 16.07% | 3.93% | 0% | 100% |
| 11. All of my child's | Spruce Creek High | Average Score | 28.21% | 49.64% | 12.14% | 7.14% | 2.86% | 0% | 100% |
| teachers give work that | School | 3.93 | 28.21% | 49.64% | 12.14% | 7.14% | 2.86% | 0% | 100% |
| challenges my child. | To | otal | 28.21% | 49.64% | 12.14% | 7.14% | 2.86% | 0% | 100% |
| 12. All of my child's | Spruce Creek High | Average Score | 21.79% | 45.71% | 15.71% | 13.21% | 3.57% | 0% | 100% |
| | School | 3.69 | 21.79% | 45.71% | 15.71% | 13.21% | 3.57% | 0% | 100% |
| learning activities. | Тс | otal | 21.79% | 45.71% | 15.71% | 13.21% | 3.57% | 0% | 100% |



| Overtion / Impaired in | | | Strongly Agree | Agree | Neutral | Disagree | Strongly | Not Applicable | Total |
|--|-----------------------------|---------------|----------------|--------|---------|----------|---------------|----------------|-------|
| Question / Institution | | | % | % | % | % | Disagree % | % | % |
| 13. All of my child's | Spruce Creek High | Average Score | 15.71% | 31.43% | 24.29% | 21.07% | 6.43% | 1.07% | 100% |
| teachers meet his/her learning needs by | School | 3.26 | 15.71% | 31.43% | 24.29% | 21.07% | 6.43% | 1.07% | 100% |
| individualizing instruction. | | Total | 15.71% | 31.43% | 24.29% | 21.07% | 6.43% | 1.07% | 100% |
| 14. All of my child's | Spruce Creek High | Average Score | 17.86% | 29.64% | 27.5% | 18.93% | 5.36% | 0.71% | 100% |
| teachers work as a team | School | 3.34 | 17.86% | 29.64% | 27.5% | 18.93% | 5.36% | 0.71% | 100% |
| to help my child learn. | | Total | 17.86% | 29.64% | 27.5% | 18.93% | 5.36% | 0.71% | 100% |
| 15. All of my child's | Spruce Creek High | Average Score | 17.14% | 37.86% | 21.79% | 15.36% | 6.07% | 1.79% | 100% |
| teachers help me to understand my child's | School | 3.39 | 17.14% | 37.86% | 21.79% | 15.36% | 6.07% | 1.79% | 100% |
| progress. | | Total | 17.14% | 37.86% | 21.79% | 15.36% | 6.07% | 1.79% | 100% |
| 16. All of my child's | Spruce Creek High | Average Score | 16.43% | 33.57% | 20% | 20.36% | 8.57% | 1.07% | 100% |
| teachers keep me informed regularly of how my child is being graded. | School | 3.26 | 16.43% | 33.57% | 20% | 20.36% | 8.57% | 1.07% | 100% |
| | Total | | 16.43% | 33.57% | 20% | 20.36% | 8.57% | 1.07% | 100% |
| 17. All of my child's | Spruce Creek High School | Average Score | 17.5% | 47.14% | 20.36% | 9.64% | 3.57% | 1.79% | 100% |
| teachers report on my child's progress in easy | | 3.6 | 17.5% | 47.14% | 20.36% | 9.64% | 3.57% | 1.79% | 100% |
| to understand language. | Total | | 17.5% | 47.14% | 20.36% | 9.64% | 3.57% | 1.79% | 100% |
| 18. My child sees a | Spruce Creek High | Average Score | 15.36% | 40% | 24.64% | 15.36% | 3.93% | 0.71% | 100% |
| elationship between what is being taught and | School | 3.45 | 15.36% | 40% | 24.64% | 15.36% | 3.93% | 0.71% | 100% |
| nis/her everyday life. | | Total | 15.36% | 40% | 24.64% | 15.36% | 3.93% | 0.71% | 100% |
| 19. My child knows the | Spruce Creek High | Average Score | 30% | 53.21% | 10.71% | 3.93% | 2.14% | 0% | 100% |
| expectations for learning | School | 4.05 | 30% | 53.21% | 10.71% | 3.93% | 2.14% | 0% | 100% |
| n all classes. | | Total | 30% | 53.21% | 10.71% | 3.93% | 2.14% | 0% | 100% |
| 20. My child has at least | Spruce Creek High | Average Score | 30.71% | 46.07% | 14.64% | 3.57% | 2.86% | 2.14% | 100% |
| one adult advocate in | School | 3.92 | 30.71% | 46.07% | 14.64% | 3.57% | 2.86% | 2.14% | 100% |
| he school. | Total | | 30.71% | 46.07% | 14.64% | 3.57% | 2.86% | 2.14% | 100% |
| 21. My child is given | Spruce Creek High | Average Score | 20.71% | 53.57% | 15.71% | 5.71% | 3.93% | 0.36% | 100% |
| multiple assessments to measure his/her | School | 3.8 | 20.71% | 53.57% | 15.71% | 5.71% | 3.93% | 0.36% | 100% |
| understanding of what was taught. | | Total | | 53.57% | 15.71% | 5.71% | 3.93% | 0.36% | 100% |



| Overtion Unatitudion | Question / Institution | | | Agree | Neutral | Disagree | Strongly | Not Applicable | Total |
|---|------------------------|---------------|--------|--------|---------|----------|---------------|----------------|-------|
| ruestion / institution | | | % | % | % | % | Disagree % | % | % |
| 22. My child has up-to- Spruce Creek High Average Score | | Average Score | 26.79% | 49.29% | 13.21% | 5.71% | 4.64% | 0.36% | 100% |
| date computers and other technology to | School | 3.87 | 26.79% | 49.29% | 13.21% | 5.71% | 4.64% | 0.36% | 100% |
| learn. | Total | | 26.79% | 49.29% | 13.21% | 5.71% | 4.64% | 0.36% | 100% |
| 23. My child has access | Spruce Creek High | Average Score | 22.86% | 46.07% | 17.5% | 3.93% | 5.36% | 4.29% | 100% |
| to support services based on his/her | School | 3.64 | 22.86% | 46.07% | 17.5% | 3.93% | 5.36% | 4.29% | 100% |
| identified needs. | Total | | 22.86% | 46.07% | 17.5% | 3.93% | 5.36% | 4.29% | 100% |
| Total | | 21.58% | 43.55% | 17.91% | 11.43% | 4.52% | 1.02% | 100% | |

Section: Resources and Support Systems

| | | | Strongly Agree | Agree | Neutral | Disagree | Strongly | Not Applicable | Total |
|--|-------------------|---------------|----------------|--------|---------|----------|----------|----------------|-------|
| Question / Institution | | | % | % | % | % | Disagree | % | % |
| | | | | | | _ | % | | |
| 24. Our school provides | Spruce Creek High | Average Score | 24.72% | 52.77% | 12.55% | 6.64% | 2.95% | 0.37% | 100% |
| qualified staff members to support student | School | 3.89 | 24.72% | 52.77% | 12.55% | 6.64% | 2.95% | 0.37% | 100% |
| learning. | Total | | 24.72% | 52.77% | 12.55% | 6.64% | 2.95% | 0.37% | 100% |
| 25. Our school provides | Spruce Creek High | Average Score | 21.03% | 53.14% | 16.61% | 5.54% | 3.32% | 0.37% | 100% |
| an adequate supply of learning resources that | School | 3.82 | 21.03% | 53.14% | 16.61% | 5.54% | 3.32% | 0.37% | 100% |
| are current and in good condition. | Total | | 21.03% | 53.14% | 16.61% | 5.54% | 3.32% | 0.37% | 100% |
| 26. Our school provides | Spruce Creek High | Average Score | 31% | 48.71% | 10.33% | 6.27% | 3.69% | 0% | 100% |
| a safe learning | School 3.97 | | 31% | 48.71% | 10.33% | 6.27% | 3.69% | 0% | 100% |
| environment. | To | otal | 31% | 48.71% | 10.33% | 6.27% | 3.69% | 0% | 100% |
| 27. Our school provides | Spruce Creek High | Average Score | 25.83% | 54.61% | 14.76% | 1.85% | 2.58% | 0.37% | 100% |
| students with access to a variety of information | School | 3.98 | 25.83% | 54.61% | 14.76% | 1.85% | 2.58% | 0.37% | 100% |
| resources to support their learning. | To | otal | 25.83% | 54.61% | 14.76% | 1.85% | 2.58% | 0.37% | 100% |



| Question / Institution | | | 0 , 0 | Agree % | Neutral | Disagree | Strongly Disagree | Not Applicable | Total |
|--|-----------------------------|---------------|--------------|---------|---------|----------|----------------------|----------------|-------|
| | | | % | | % | % | % | % | % |
| 28. Our school provides | Spruce Creek High | Average Score | 26.2% | 39.85% | 19.19% | 9.59% | 5.17% | 0% | 100% |
| excellent support services (e.g., | School | 3.72 | 26.2% | 39.85% | 19.19% | 9.59% | 5.17% | 0% | 100% |
| counseling, and/or career planning). | Т | otal | 26.2% | 39.85% | 19.19% | 9.59% | 5.17% | 0% | 100% |
| 29. Our school provides | Spruce Creek High | Average Score | 40.59% | 49.08% | 7.38% | 1.11% | 1.85% | 0% | 100% |
| opportunities for students to participate in activities that interest them. | School | 4.25 | 40.59% | 49.08% | 7.38% | 1.11% | 1.85% | 0% | 100% |
| | Total | | 40.59% | 49.08% | 7.38% | 1.11% | 1.85% | 0% | 100% |
| 30. Our school ensures | Spruce Creek High School | Average Score | 25.83% | 52.03% | 13.65% | 4.8% | 3.69% | 0% | 100% |
| that the facilities support | | 3.92 | 25.83% | 52.03% | 13.65% | 4.8% | 3.69% | 0% | 100% |
| student learning. | T | otal | 25.83% | 52.03% | 13.65% | 4.8% | 3.69% | 0% | 100% |
| 31. Our school ensures | Spruce Creek High | Average Score | 20.3% | 36.53% | 31.37% | 4.43% | 3.32% | 4.06% | 100% |
| the effective use of | School | 3.54 | 20.3% | 36.53% | 31.37% | 4.43% | 3.32% | 4.06% | 100% |
| financial resources. | Т | otal | 20.3% | 36.53% | 31.37% | 4.43% | 3.32% | 4.06% | 100% |
| 32. Our school ensures | Spruce Creek High | Average Score | 24.35% | 46.86% | 21.4% | 3.69% | 2.58% | 1.11% | 100% |
| | School | 3.83 | 24.35% | 46.86% | 21.4% | 3.69% | 2.58% | 1.11% | 100% |
| interruptions are minimized. | Т | otal | 24.35% | 46.86% | 21.4% | 3.69% | 2.58% | 1.11% | 100% |
| | Total | | | 48.18% | 16.36% | 4.88% | 3.24% | 0.7% | 100% |

Section: Using Results for Continuous Improvement

| Question / Institution | | | Strongly Agree | Agree % | Neutral % | Disagree % | Strongly Disagree % | Not Applicable | Total % |
|--|------------------------------------|------|----------------|---------|--------------|---------------|---------------------------|----------------|------------|
| 33. Our school ensures Spruce Creek High Average Score | | | 17.29% | 45.49% | 26.69% | 4.14% | 2.63% | 3.76% | 100% |
| that all staff members monitor and report the | that all staff members School 3.50 | | 17.29% | 45.49% | 26.69% | 4.14% | 2.63% | 3.76% | 100% |
| achievement of school | | otal | 17.29% | 45.49% | 26.69% | 4.14% | 2.63% | 3.76% | 100% |





| | | | Strongly Agree | Agree | Neutral | Disagree | Strongly | Not Applicable | Total |
|---|---------------------------------|---------------|----------------|--------|---------|----------|----------|----------------|-------|
| Question / Institution | | | % | % | % | % | Disagree | % | % |
| | | | | | _ | _ | % | | |
| 34. My child is prepared | Spruce Creek High | Average Score | 28.57% | 48.12% | 11.28% | 6.77% | 3.76% | 1.5% | 100% |
| for success in the next | School | 3.86 | 28.57% | 48.12% | 11.28% | 6.77% | 3.76% | 1.5% | 100% |
| school year. | Total | | 28.57% | 48.12% | 11.28% | 6.77% | 3.76% | 1.5% | 100% |
| 35. My child has | Spruce Creek High Average Score | | 19.55% | 43.61% | 16.92% | 12.03% | 6.39% | 1.5% | 100% |
| administrators and teachers that monitor | School | 3.53 | 19.55% | 43.61% | 16.92% | 12.03% | 6.39% | 1.5% | 100% |
| and inform me of his/her learning progress. | Total | | 19.55% | 43.61% | 16.92% | 12.03% | 6.39% | 1.5% | 100% |
| Total | | | 21.8% | 45.74% | 18.3% | 7.64% | 4.26% | 2.26% | 100% |

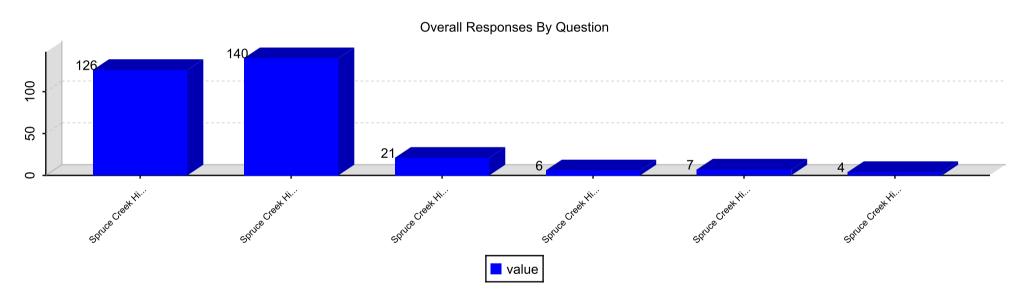


Responses By Section and Question

Section: Purpose and Direction

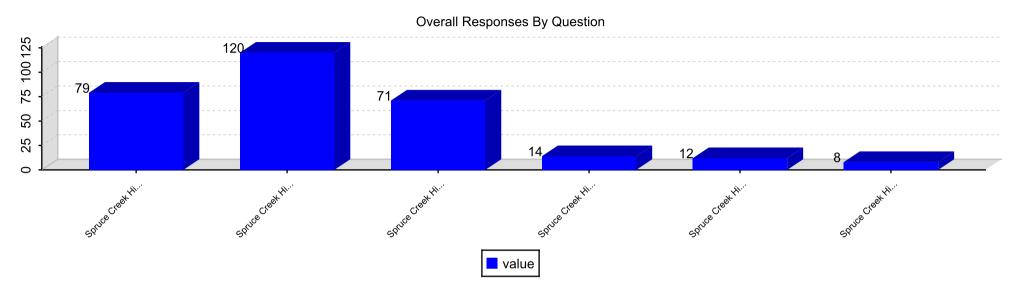
Responses By Question

Question 1. Our school's purpose statement is clearly focused on student success.

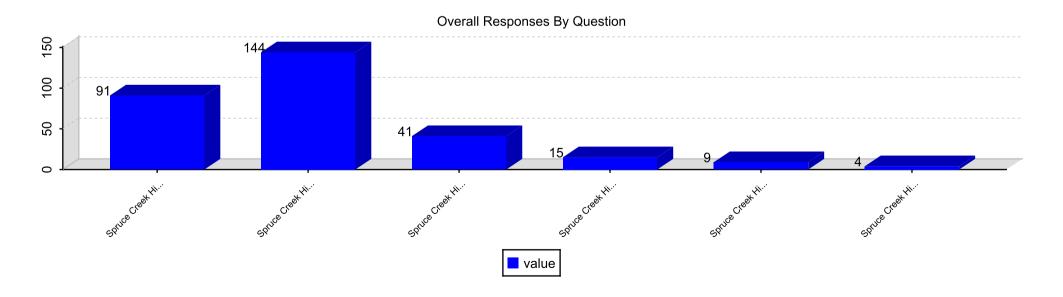


Question 2. Our school's purpose statement is formally reviewed and revised with involvement from parents.





Question 3. Our school has established goals and a plan for improving student learning.

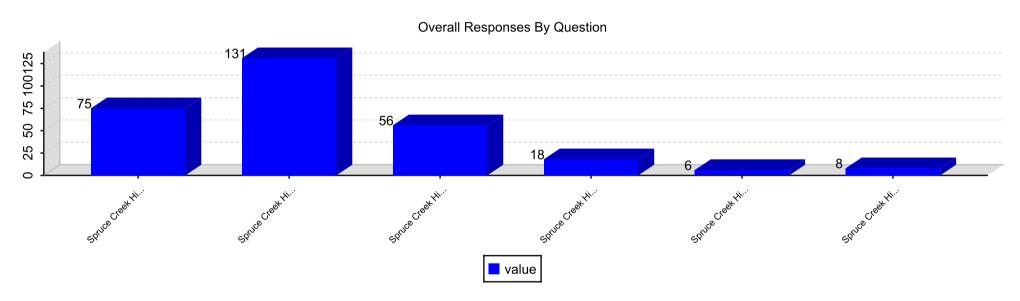




Section: Governance and Leadership

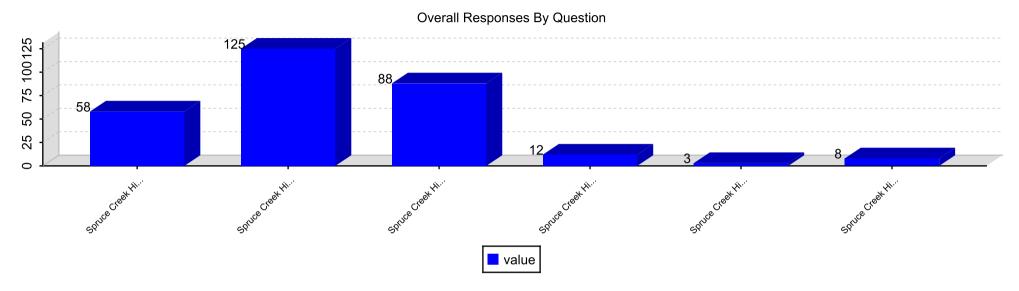
Responses By Question

Question 4. Our school's governing body operates responsibly and functions effectively.

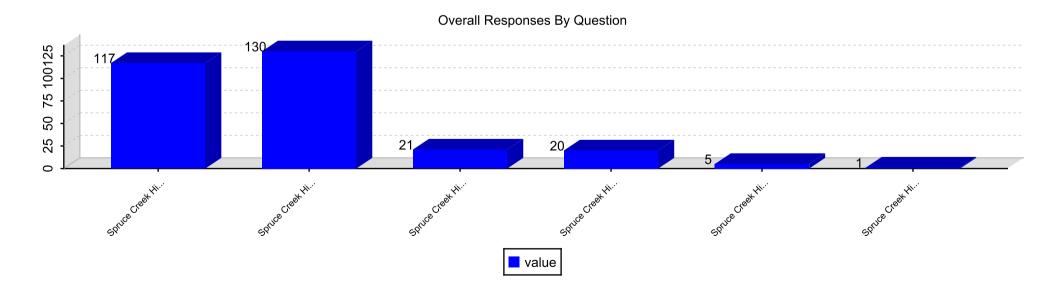


Question 5. Our school's governing body does not interfere with the operation or leadership of our school.

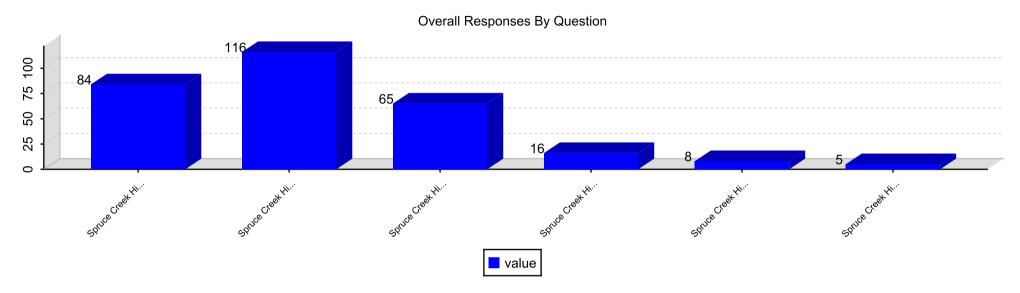




Question 6. Our school has high expectations for students in all classes.

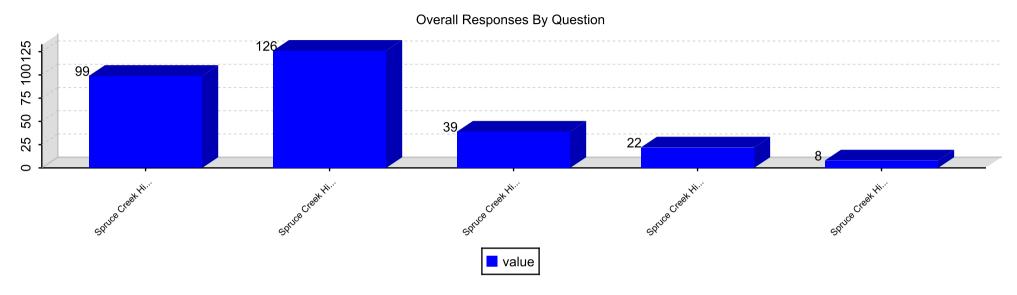


Question 7. Our school shares responsibility for student learning with its stakeholders.

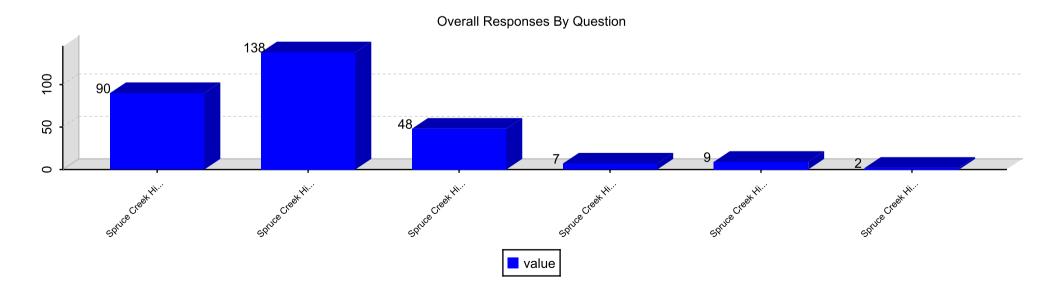


Question 8. Our school communicates effectively about the school's goals and activities.





Question 9. Our school provides opportunities for stakeholders to be involved in the school.

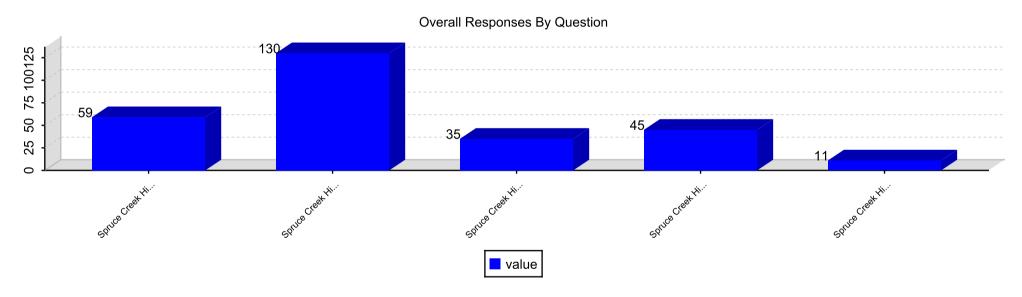




Section: Teaching and Assessing for Learning

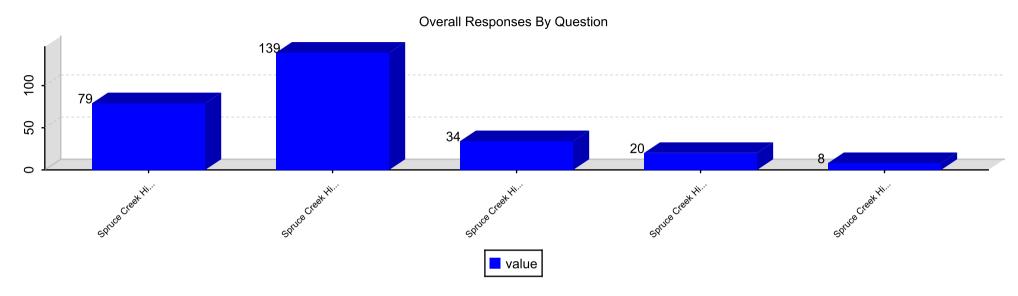
Responses By Question

Question 10. All of my child's teachers provide an equitable curriculum that meets his/her learning needs.

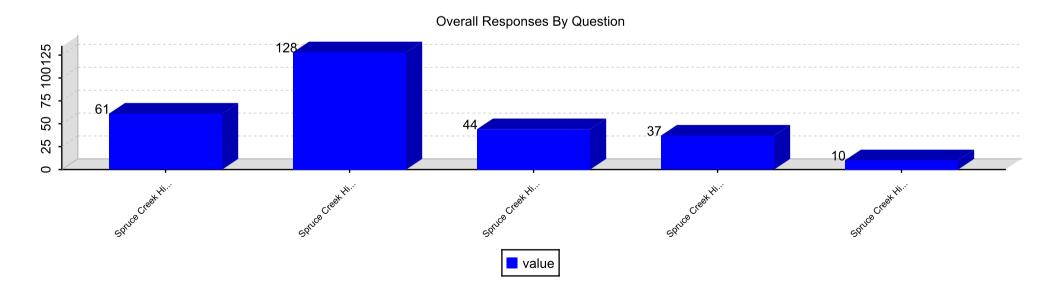


Question 11. All of my child's teachers give work that challenges my child.

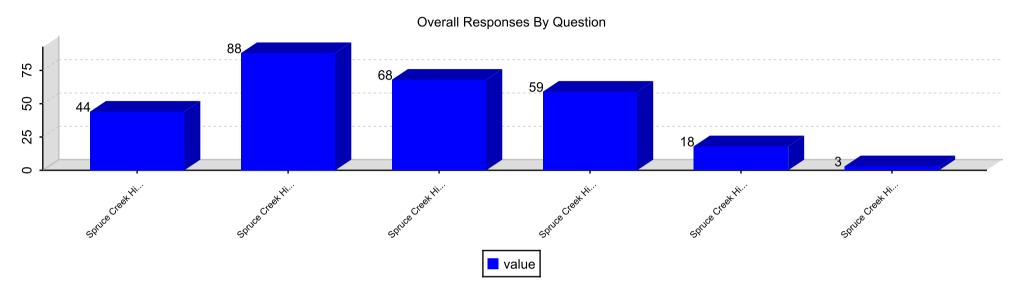




Question 12. All of my child's teachers use a variety of teaching strategies and learning activities.

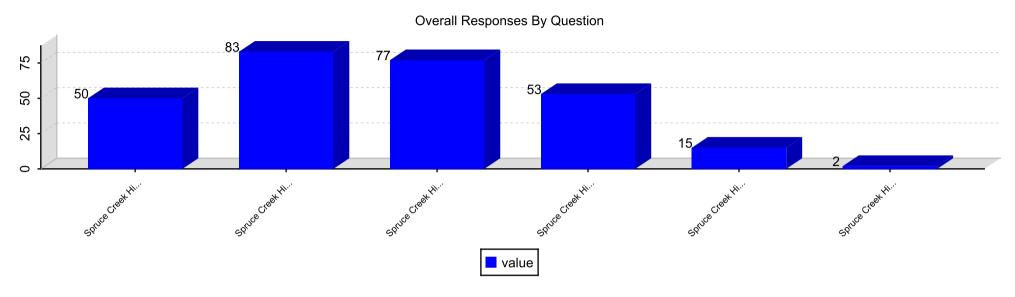


Question 13. All of my child's teachers meet his/her learning needs by individualizing instruction.

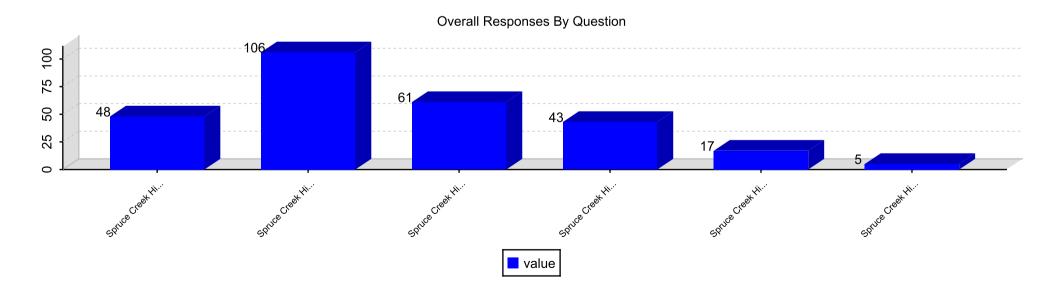


Question 14. All of my child's teachers work as a team to help my child learn.

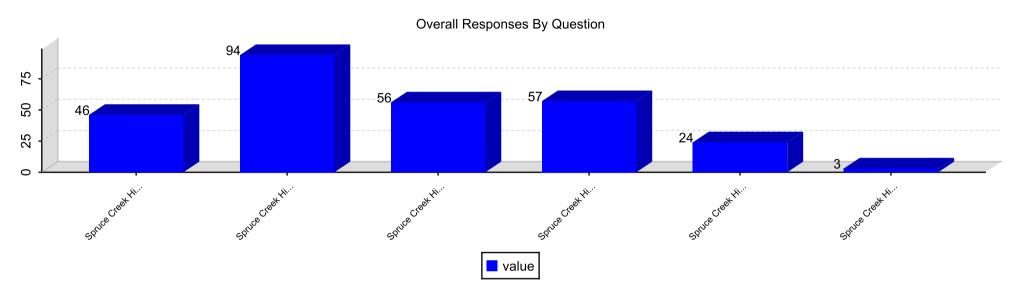




Question 15. All of my child's teachers help me to understand my child's progress.

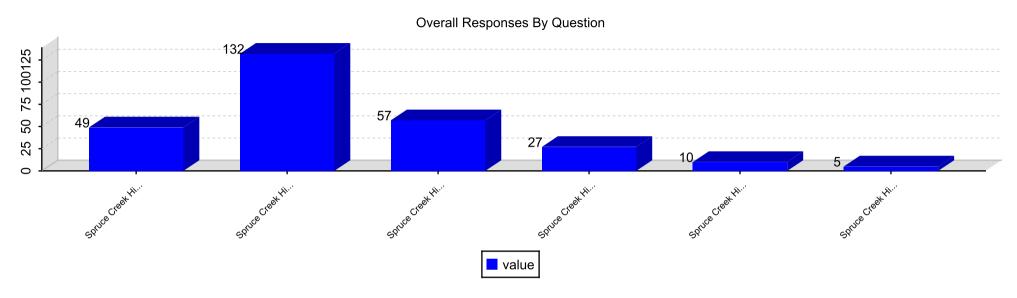


Question 16. All of my child's teachers keep me informed regularly of how my child is being graded.

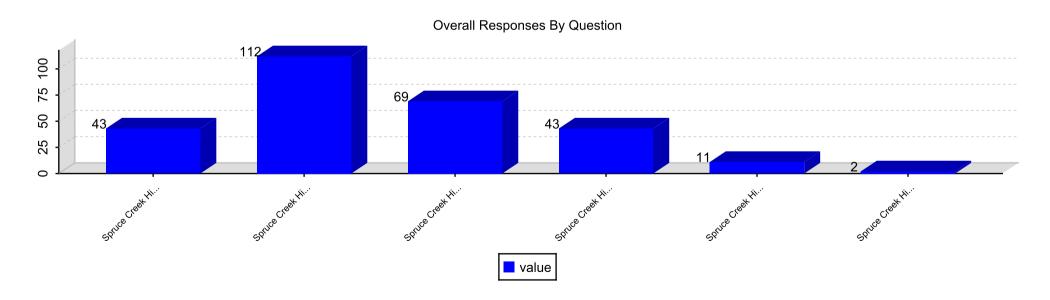


Question 17. All of my child's teachers report on my child's progress in easy to understand language.

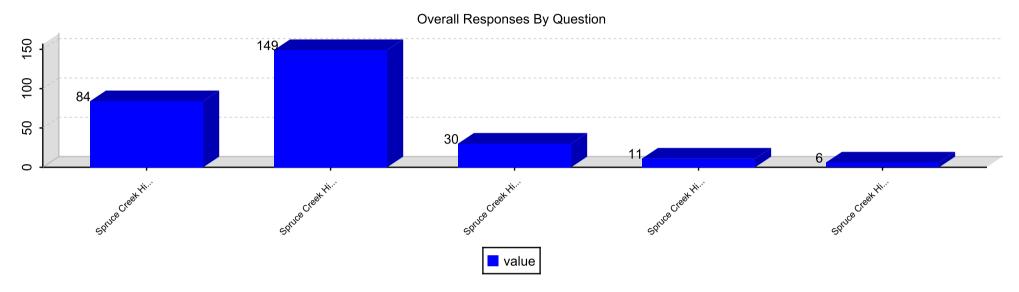




Question 18. My child sees a relationship between what is being taught and his/her everyday life.

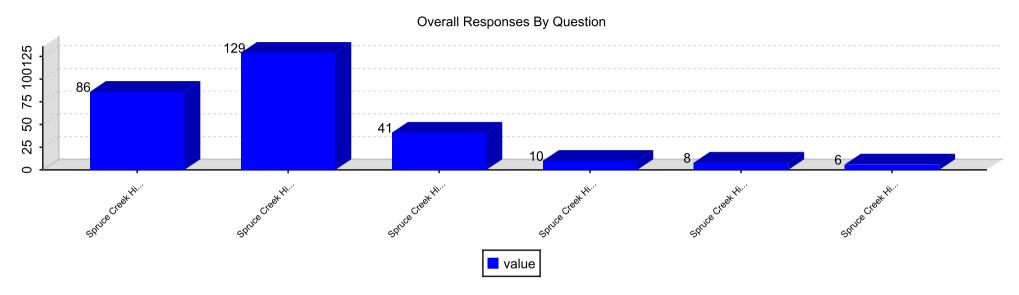


Question 19. My child knows the expectations for learning in all classes.

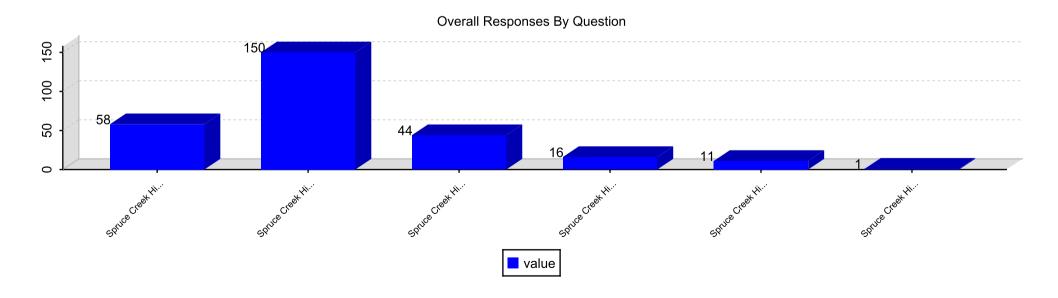


Question 20. My child has at least one adult advocate in the school.

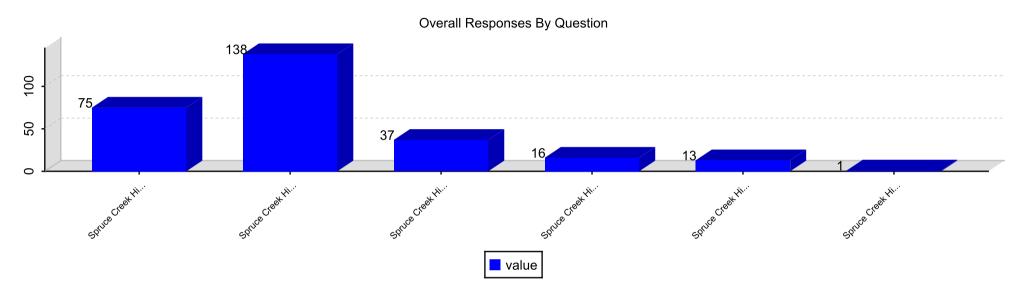




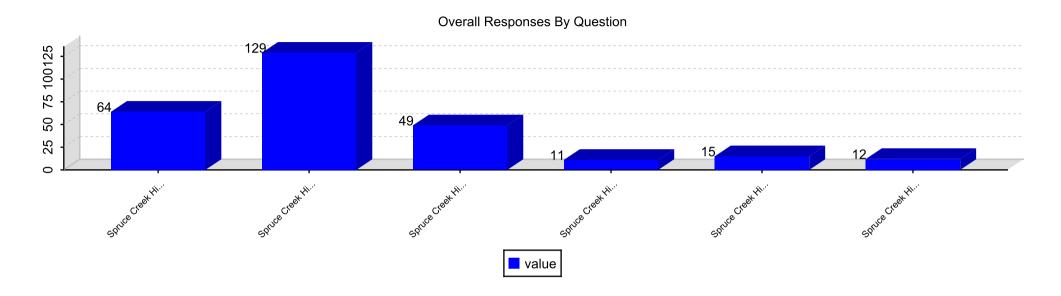
Question 21. My child is given multiple assessments to measure his/her understanding of what was taught.



Question 22. My child has up-to-date computers and other technology to learn.



Question 23. My child has access to support services based on his/her identified needs.

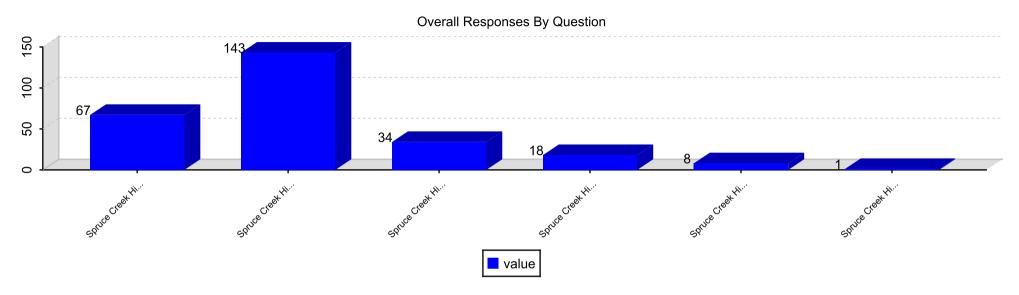


Section: Resources and Support Systems

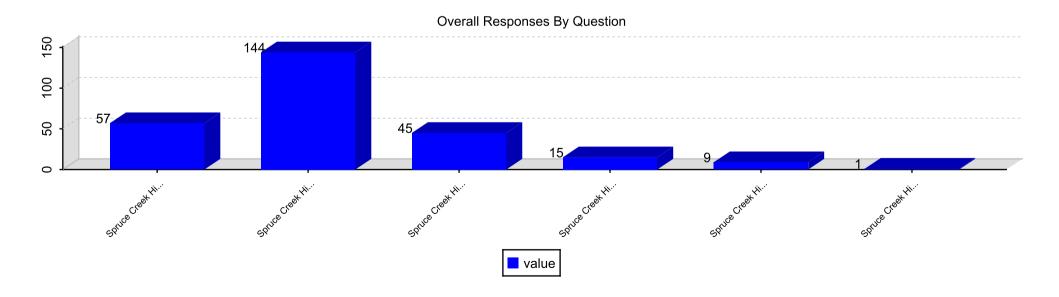
Responses By Question

Question 24. Our school provides qualified staff members to support student learning.

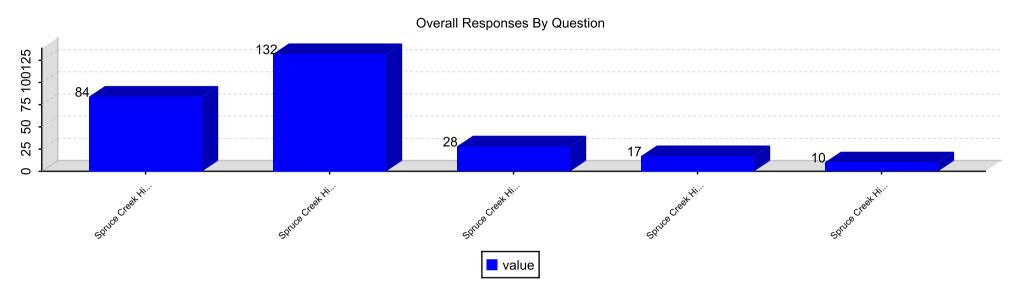




Question 25. Our school provides an adequate supply of learning resources that are current and in good condition.

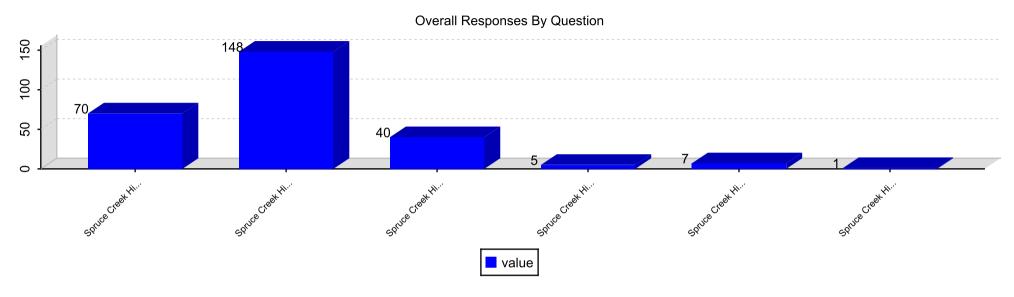


Question 26. Our school provides a safe learning environment.

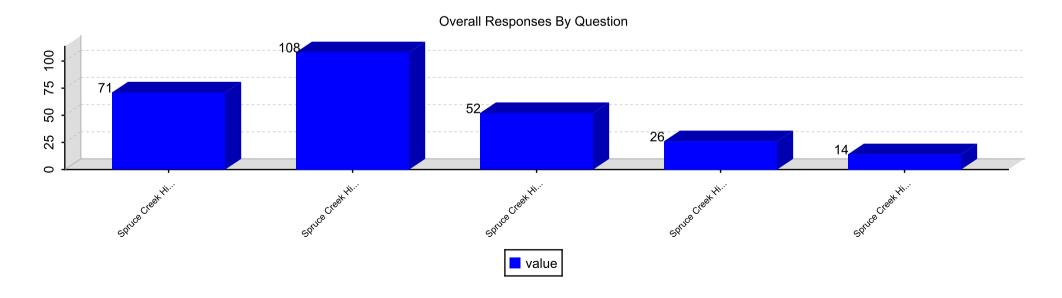


Question 27. Our school provides students with access to a variety of information resources to support their learning.

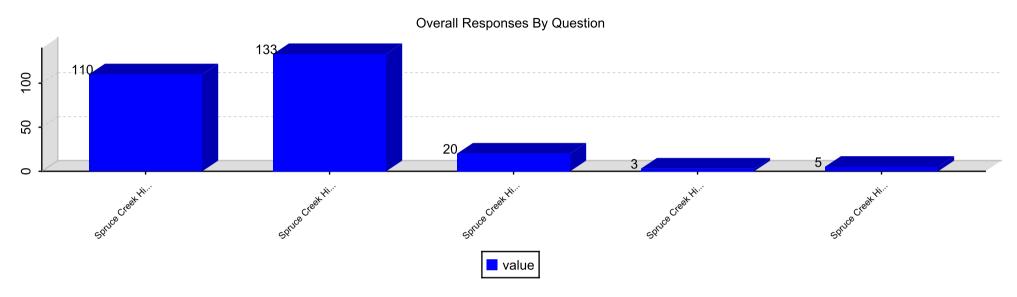




Question 28. Our school provides excellent support services (e.g., counseling, and/or career planning).

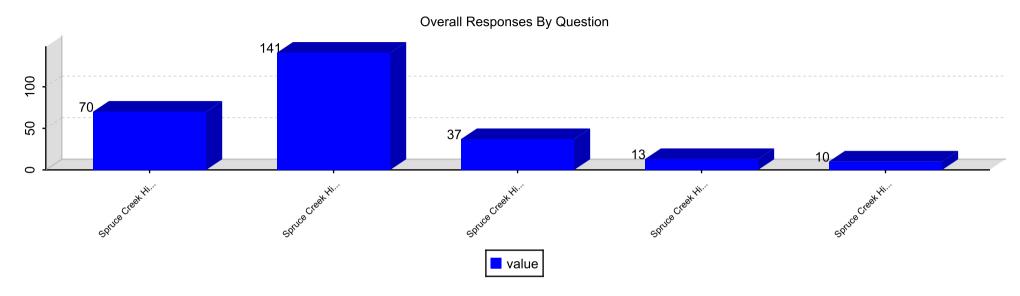


Question 29. Our school provides opportunities for students to participate in activities that interest them.

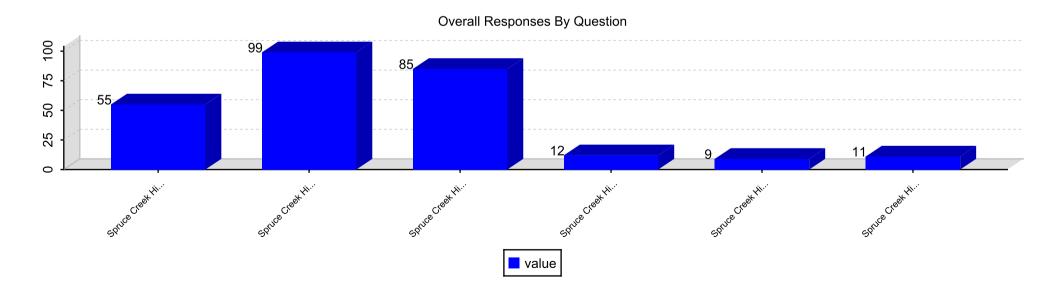


Question 30. Our school ensures that the facilities support student learning.

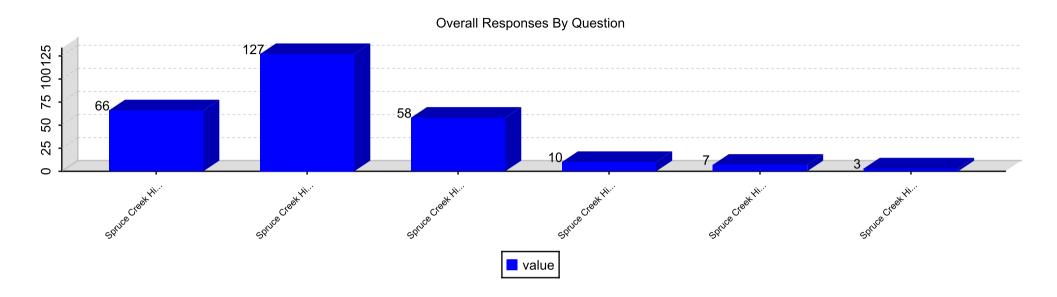




Question 31. Our school ensures the effective use of financial resources.



Question 32. Our school ensures that instructional time is protected and interruptions are minimized.

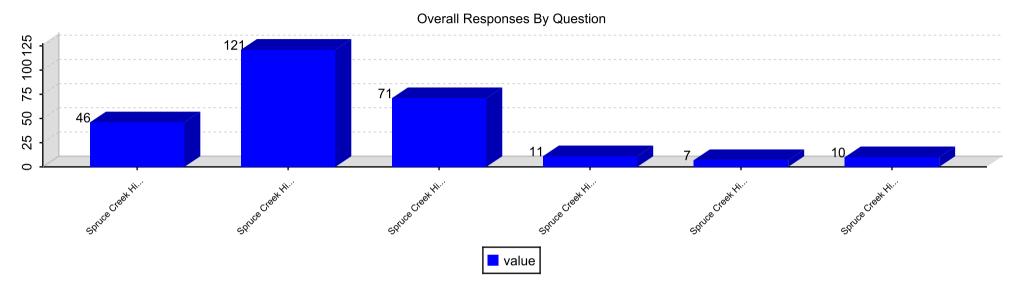


Section: Using Results for Continuous Improvement

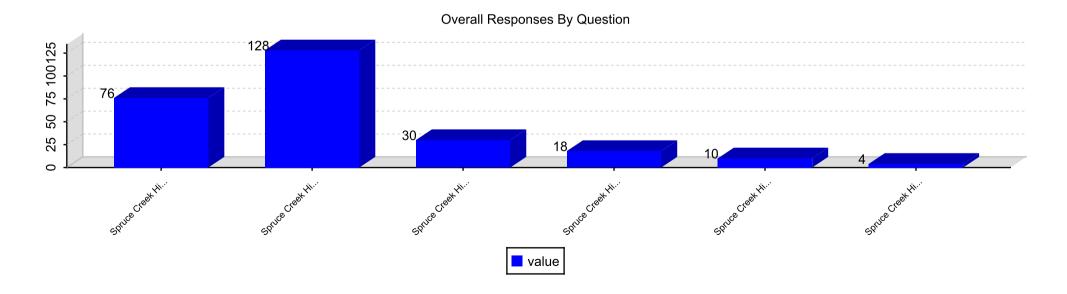
Responses By Question

Question 33. Our school ensures that all staff members monitor and report the achievement of school goals.





Question 34. My child is prepared for success in the next school year.



Question 35. My child has administrators and teachers that monitor and inform me of his/her learning progress.

